# PONEER **Health Data Research Hub**

## **TBC**

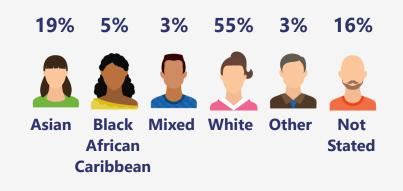
Data range for infographic: 01.04.2023-31.03.2024 Other extended time periods are available on request

#### Demographic

The dataset includes:

- Children **20%** (ages 0-18)
- Adults **54%** (ages 18-64)
- Older adults **26%** (ages 65+)

**51%** of the population are female and **49%** of the population are male.




**Imaging requested in SDEC ward** 

257



Same day emergency care

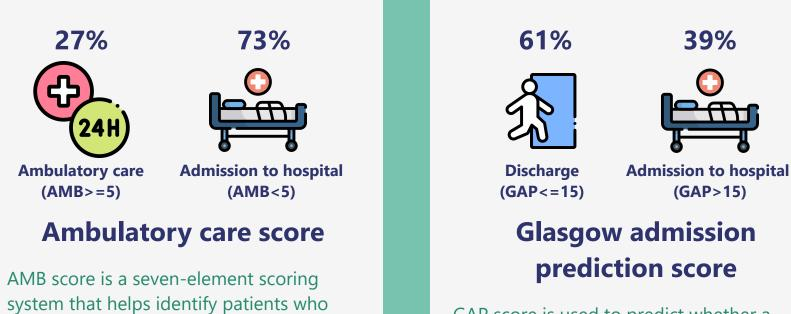
**16K** Spells are admitted to Same Day Emergency



Other imaging types are available.

Care (SDEC) ward with a median length of stay of 8 hours.

The median Ambulatory care (AMB) score is 6 and the median Glasgow Admission prediction (GAP) score is 17.



GAP score is used to predict whether a patient will be admitted to hospital after an ED visit. The average GAPS score is 15.

#### **Inpatient care**

may be acutely ill or at risk of immediate

deterioration. The average AMB score is 6.

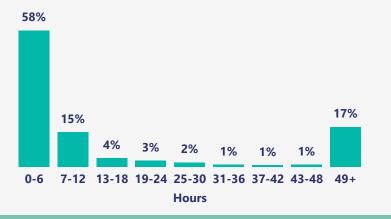
- 348,191 Hospitalised spells; containing 234,390 unique patients admitted to ED
- 746K days worth of hospital data with an average in-hospital length of stay of 2 days
- In-hospital mortality rate of 1% and 99% of patients surviving 30 days after discharge
- The average National Early Warning Score (NEWS2) is 1 and the average AVPU scale is 4

### Length of stay

The average age of patients who stay 0-6 hours are 34 years old. The average age of patients who stay 49+ hours are 67 years old.

#### **Pain score**

The average pain score is 2 with a median pain score of 0.





Other associated data available upon request

**Contact us at:** www.pioneerdatahub.co.uk pioneer@uhb.nhs.uk